<sup>1</sup>K M Manjuath,<sup>2</sup> Dr.V.Vijayaraghavan

Turkish Online Journal of Qualitative Inquiry (TOJQI) Volume 12, Issue 8, July, 2021:7403 – 7413

**Research Article** 

# Estimation of Adverse Drug Effect in Autism Children through Repetitive behavior Analysis from Thermal Video Processing and Machine Learning Algorithms

#### <sup>1</sup>K M Manjuath,<sup>2</sup> Dr.V.Vijayaraghavan

1K. Manjunath Assistant Professor, VIGNAN'S Deemed to be University Research Scholar, Guntur, 2 Dr.V.Vijayaraghavan Associate Professor, VIGNAN'S Deemed to be University, Guntur,

#### Abstract

In this review paper, the adverse drug effect in autism children is studied after consuming the prescribed drug dosage level suggested by Physicians through computer vision-based physiological monitoring. The prescription of drug and dosage level for the autism children is done after clinical signs such as repetitive behaviour, dyspraxia, abnormal gait, and abnormality of motor functions for accurate prescription of drug dosage level. Autism children need more effective and continuous monitoring for assessment and measurement of clinical signs. The continuous and effective monitoring of autism children for the clinical sign is a challenging task for any physician. In this paper, the above problem-solve through the Drug Based Autism Child Repetitive Behaviour Estimation (DARBE) method, which is continuous monitoring of the autistic child by a thermal imaging system. Thermal imaging captures the autistic child repetitive behaviour analysis, spatial temperature levels are recorded for measurements such as Mood assessment, heart rate, and variability, finger temperature, and the temperature of the skin. The thermal imaging and logistic regression predicts the clinical signs of autistic children through thermal video processing for accurate dosage level perception and avoids adverse drug effects because of over/under dosage level of drugs.

Keywords : Autism Disorder, Machine-Learning, Thermal Image Camera, Adverse Druf Effect

#### 1. Introduction

Autism Spectrum Disorder (ASD), a neurodevelopment syndrome occurs at an early age of the child. Few children with ASD may dwell without dependence and may need lifelong care and needs support due to disability. ASD varies in children through intellectual disability syndrome and features by the cognitive shortfall in mental abilities such as abstract thinking, a problem facing and solving ability, and many children with attention-deficit. An autistic child fails to make normal relations with other individuals. Nowadays, ASD is predicated at eighteen months based on the kid's social interaction but many kids are detected only at three years or in the first step to their schools. The different types of Autistic disabilities are Autistic Disorder, Asperger's Disorder, Childhood Disintegrative Disorder, Rett's Disorder, and Pervasive Developmental Disorder-Not Otherwise Specified. Autistic Disorder, a type of individuals delay with social interaction, stereotyped patterns or behaviors interests, and restricted repetitive. This disorder affects the individual's motor skills, lack of eye contact, and may have a fixation on specific parts of an object that are viewed by the individuals. Asperger's syndrome, characterized as a unique ASD because they have normal communication/language development, though they have difficulty in understanding normal conventional social rules or lack of understanding of other's behaviors.

Childhood Disintegrative Disorder (CDD) is also called as regressive autism. It is characterized in the age of 2 to 4 years of normal development followed by the onset of autism symptoms like severe and sudden reversals in language, motor skills, social interaction, and behaviors. Rett's Disorder is a neurological disorder and affects only the girl baby. The children with Rett's syndrome have slow growth when they are between 12 to 18 months

age and their head is usually small in size. Depending on the child, Rett's syndrome shows different symptoms such as breathing, sleep problems, teeth grinding, stereotyped patterns and slowly they lose their abilities in each level of their age. Pervasive Developmental Disorder Not Otherwise Specified children has impairments in social communication such as interactions or often repetitive behaviors like Hand-flapping, rocking, twirling, or jumping. They may have a lack of eye contact, trouble in controlling emotions, and high-pitched. Speech Sound is the articulation of the phoneme, as individual sounds, which combines the spoken words. Speech echo generation needs phonological knowledge of speech sounds and the power to align movements of articulators, such as jaw, tongue, and lips with the breathing and the vocalizing for the speech. For an autistic child at the age of 4, the entire speech will be unintelligible and at the age of 2 years, 50% of the speech will be understandable. The Characteristic Features of ASD Impaired Social Interaction, Behaviour Patterns, Cognitive Problems, and Sensory Aspects are shown in Figure 1.

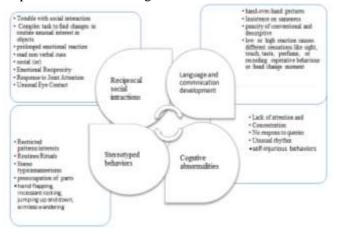


Fig. 1. ASD Child behaviour and abnormalities

The autism diagnoses can be integrated with machine learning algorithms for more precise analysis in this review, concentrates on the application of Machine learning methods and algorithms in ASD diagnosis. Most image processing algorithms are applied in ASD and such algorithms are initially reviewed. In addition, the review focuses on machine learning algorithms in image processing in various areas such as Feature mapping, Image registration, Image Classification through algorithms such as artificial neural networks, convolutional neural networks (CNNs).

## 2. Machine Learning Algorithms in Image Processing For ASD Prediction

The review focuses on the scope of logistic regression algorithms used in electronic medical records (EMRs) and predicts ASD in an early stage. The performance metrics of each classifier such as logistic regression algorithms including multilayer perception random forest methods in detecting ASD with more accurate and efficient, predicts the earlier stage of ASD in a small or large group of child-targeted [1]. However, more accuracy in detection requires more data set. From the larger data sets, detection of autism and mental ability disorders in the child is possible Figure 2 shows the detection of ASD in the early stage (Leo et al., 2015).

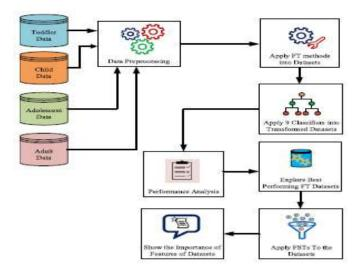


Fig. 2. Detection of ASD at an early stage fro in different ages groups

Autism detection through a set of rules by applying Rules-Machine Learning (RML) algorithms in autistic traits cases and Results shows identification in toddlers is very difficult (Thabtah & Peebles, 2020).to Speeding up the process in ASD detection is done through Random forests support vector machine with Naive Bayes features which achieve an accuracy of 87% than other models in terms of efficiency (Lee et al., 2019). Moreover, facial emotions predict the facial expressions and also various parameters such as Skin temperature, artistic child behavior through Thermal imaging and applications in computer vision algorithms Support Vector Machine (SVM) classification algorithms predict Infrared thermal facial images and Principal component analysis (PCA) and estimate the mental description for autism child (Raj & Masood, 2020). Autism child repetitive behaviours are estimated using Logistic Regression, neural networks, and Ridge Classifier and predicts the repetitive behavior. The study was limited only to Autistic children, not with non Autistic children (Thabtah et al., 2018). However, Emotions and behavioural study from facial expressions of thermal images are Adopted through various methods such as K nearest neighbour algorithm, Linear Discriminant Analysis, linear models to identify the facial expressions from thermal images and also identify the various levels in autism through prediction performance metrics and emotions of the artistic disorder (C.M.Naveen Kumar, 2017). Autistic child learning aptitude and social abilities identify by applying Hybrid models such as PCA+PSO+SVM and Autistic child aptitude algorithms to predict with high accuracy was viable to enlarge the survey by utilizing diverse classification (Mohamed Shanavas, 2015) ASD detection from the face, eye movement, and behaviours by applying SVM classifier and estimate performance metrics such as ROC and AUC curves to achieve good accuracy, sensitivity and the specificity of different regions of face image Figure 3 shows the flow diagram of ASD classification (Liu et al., 2016).

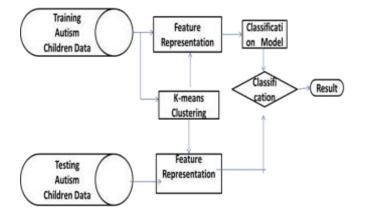


Fig. 3. ASD Classification through Classifier Algorithms

Autism detection through continuous monitoring and behavioural analysis using Machine learning algorithms and predicts by metrics such as sensitivity and specificity from Data set which contain fewer samples .Autism

detection from brain images and Clinical models compared with classifiers such as Support Vector Machine, Random Forest and Deep Neural Network produces more Accuracy, which is proportional to data set size (Heinsfeld et al., 2018). Autism detection from MRI scan images through SVM classifier and Extracts the features such as time, frequency, and Stock well transform. To estimate the performance of the children's accomplishment to learn novel skills are transforms and applied. A manual diagnosis of ASD takes more time to identify the diagnosis (Yoo, 2015). Early detection of autism can be done through video monitoring and Logistic regression algorithm [3].

#### 3. Study on the Adverse Drug Effect (ADE) in Autism Children

The Adverse Drug Effect (ADE) in autism children through repetitive behaviors such as violence (i.e. crimes against persons), in-person threatening and theft-related behaviors, verbal/physical debate/manner misbehaving, fighting, damage the property, and school policy violations are analyzed through thermal camera monitoring. The severity of ADR predicts through thermal imaging and machine learning for repetitive behaviors from recorded thermal video and analysis. The dosage level of the autistic child is suggested after evaluating the in thermal images through a machine learning algorithm for behavior analysis. Fig.no.6 shows the Drug Based Autism Child Repetitive Behavior Estimation (DARBE) method for adverse effects in the artistic child after extracting various features such as heartbeat rate, Mood assessment, heartbeat rate variations, finger temperature, and Skin temperature from thermal images. The data set comprises of the drug intake level and extracted features from the thermal images.

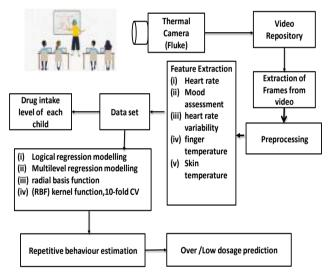


Fig. 6. Proposed DARBE method on the Adverse Drug Effect (ADE) in Autism Children

The drug symptoms in the Children's age groups of 6 to 12 are the defeat of hunger, sleeplessness, abdominal pain, exciting accountability, sickness, anxiety, vomiting, excitement, and despair. In Adolescents of age within 13 to 16, the common adverse drug effect reactions are ( $\geq$ 5% and with a superior rate than on placebo) loss of taste, wakefulness, abdominal pain, weight loss, dry mouth, headache, mood, blurred vision, difficulty having a bowel movement and nervousness. Were as nausea, anxiety, agitation, and dizziness. The machine learning algorithms predict repetitive behavior and estimate the dosage level from the correlation of data set and the current image obtained from the thermal camera. Table 1 shows the Adverse Drug effect of autism children

Medicine	Adverse Drug Effect		
Clonidine	Fever, irregular heartbeat, flaking of the skin raised red swellings on the skin, skin rash		
Buspirone	Heat pain, confusion state of mind ,fast or pounding heart pumping, fever,		

	incoordination, mental stress	
Donepezil0	Diarrhea, loss of desire, influence cramps	
	sickness, problem in sleeping	
Riluzole	amnesia, fair skin, fast heartbeat, considering, hearing, or sensation of things can not be recognize	
Diazepam	blurred vision, fast feeling sad, yellow eyes or skin	
Zolpidem	Chest pain, hives, itching, or skin rash	
aripiprazole	distorted hallucination, trouble with a intestine movement, dehydrated mouth, panic, passion,	
risperidone	Aggressive behavior	
Trazodone	blurred vision, nervousness, slow or fast heartbeat	

## 4. Visual Interpretation of Autistic Child Due to Over dosage

Thermal imaging is used to investigate a wide range of diseases where the temperature of the skin may withstand for the Presence of inflammation in the underlying tissues or where the blood flow is increased/decreased due to a clinical irregularity. Actually, many physicians need thermal imaging cameras to detect a variety of medical circumstances such as recurring strain injury, power pain, and circulatory issues Table. 2 shows the diagnosis of disease and neuropathic through the thermal image and Table 3 shows ASD Diagnosis for MRI and CT Images

Table 2 The Thermal Image in diagnosis and disease identification

Author/ Year	problems	Methodology/ algorithms	Advantage/ Disadvantage
(Kopaczka et		Cross-validation of identification	
al., 2019)		facial landmark prediction, face tracking, and facial head moment	behaviour analysis .
		detection from point annotation applying for suitable training data.	
(Cruz-Albarran	Infrared Thermal image	a therm that diagnoses of autism	The favourable position of IR
et al., 2017)	joy, nauseate, angriness,	children feelings was obtained and it was experienced on six twenty-five subjects (Thermograms	non-obtrusive framework, it
	sauress	(Thermograms	camera with behavior analysis and which in turn are seen as is there intelligent life of system
(Fernández-			further investigation needs to
Cuevas et al.,2015)		predicts the skin temperature of humans.	determine the indefinite pressure with most of the parameters of skin temperature.
(Cardone et al.,	Infrared thermal image predicts	From the thermal IR image	Detecting a specific emotional
2015)	topological theoretic state and its ability to monitor	derived from reflexive tracked region of interest and added	state of person There were no
Christiane	Infrared Thermal Imaging is	Attracting attention technique for	Precise thermal video cameras
Goulart(2019)		Infrared Thermal Imaging is	with enough temperature
	emotions such as	variations on various parameters	and computative resolution,

Author/ Year	problems	Methodology/ algorithms	Advantage/ Disadvantage
	1	such as skin, mood assessment and also using Thermal Video	are becoming expensive
		Processing and Facial Detection techniques.	
(Lin et al., 2020)	Extracted feature of proposed method reactively as well as regenerates the feature thermal image and image matrix.	identification of facial images.	Various types of input data set can be collaboratively raised through learning design to reduce the possibility of typographical error.
(Buddharaju et al., 2007)		segmentation and a anatomical	as extensive sweating. Which
(Cantin- Garside et al., 2020)	Behavior Analysis of ASD detecting injurious by applying ML techniques	machines(SVM) are applying for	this results designing an
(Jian et al., 2017)	Activation Maps Based through recorded IR Thermal Image predicts local facial regions.	Infrared thermal image system predicts construct emotional activation maps and regional activation	theraphy, and facilitating
(Rusli et al., 2019)	The proposed method identifies the significant analyses of five distinctive basic emotions of ASD.	extracted features from facial	

 Table 3 ASD Diagnosis for MRI and CT Images

Author/ Year	Problems	Methodology / Algorithms	Advantage / Disadvantage
2020)	structural covariance-based MRI images identify social interaction, stereotypic and repetitive behaviour of young children with ASD	structural covariance approach,	the group size of our discover essential features are comparatively small for different age groups of children with ASD
al., 2020)	Establish the identity of predicts features of ASD for clinical test samples of different age groups.	machine learning models on the training and test set for the age subgroups "Adolescents".	Investigations are expected to assess to reduced classifiers enable to generalize clinical values of autism.
	Vision based approach investigation for proposition repetitive Behaviours of autism children.	The computer vision-based approach extracts the child- specific behavioural analysis through continuous monitoring through mobile camera recorded video.	Head turn movement responses the child's estimation is never.
(Martin et al., 2018)	This research carries out certain limitations of head movement's variability children with and without ASD by applying	Recorded children video from the camera capturing such as head movement pitch, facial expressions to scale angular	Children with and without ASD in head displacement and velocity were obtained in a small sample and also it

Author/ Year		Methodology / Algorithms	Advantage / Disadvantage
	machine learning algorithms.	velocity and head tracking system Computer vision-based.	identified head movement intended variance by verbal and non-verbal communication.
al., 2017)	Understanding Emotional movements of ASD Children by using single-camera predicts the facial expression and facial extraction from data to analyze ASD children.	Computer Vision-based approach such as multi-face tracking, linear classifier, Histogram of Oriented Gradients (HOG) predicts ASD Children from Facial extraction.	Trouble with understanding emotions of exclusive with crucial situation of the Childs behaviours and mental condition.
(Egmose et al., 2017)	origin of the human moment of head emotions, and facial behaviour predicts the boundaries and facial expressions	Elliptic model to trace face boundaries are identified and applying double-threshold method, Edge detection from Facial extraction of Geometric face model.	The 2D geometric model cannot fit the facial feature extraction and 3D model to adjust rotations of faces.
(Nadig et al., 2007)	An ASD child at the age of 1 year predicts Infants at health spoil for ASD children.	the longitudinal method identifies the infants At health spoil for ASD with different age groups of the ASD children.	The performance metrics of sensitivity and specificity decreased response screen for ASD and other developmental delays.
(Akter et al., 2019)	Early detection of brain performance and the social interaction patterns of ASD	Their experimental appearance with in 3 years of children infants were transformed into ASD children.	Better performance of artistic children in other high-risk infants, it will be essential to analyze the functional MRI imaging.
(Thangaiyan, 2020)	Methods for Improving the Predictive Accuracy of Autism children by applying M L Algorithms	automate the diagnosis of the disease of autism enhance the parameters such as accuracy, The Autism and Developmental Disorder Monitoring system (ADDMS)	Better results of the diagnosis and predicts good accuracy levels of test samples, better screening process ASD
(Luyster et al., 2009)	Diagnostic analysis for Autism children for early age groups.	cross-validation sample and clinical methods can be tested and their metrics are estimated sensitivity and specificity	The size of the test is small and didn't allow fine grained of various age groups of autism children.

## 5. Basic adverse drug effect analysis through image processing

The adverse drug effect (ADEs) affects the quality of a child's life, as well as producing an increased literary work on the neuro development disorder system for analyses is more a challenging hypothesis of behaviors. Adverse drug effect campaigns morbidity and mortality globally it will carry on a significant feature of autistic children with the increased complexity of drug dosage level, to address various illnesses can I aging society. This review scoping aims to allow the most common hostile drug effect (HDEs) experient in the primary preservation of mental and physical health by preventing drug effect (HDEs) predict from the thermal image through connected with different types or levels of hostile drug effect (HDEs) predict from the thermal image through continuous monitoring behavior analysis of autistic child developmental disabilities shows the Table.4. Adverse drug effect analysis through image processing.

**Table 4** Adverse Drug effect analysis through image processing

Medicine	problems	Methodology/ algorithms	Advantage/ Disadvantage
(Zhou et al., 2020)	Repetitive Behaviors	Randomized controlled trials,	needed further
	identification in Autism	pharmacologic agents are applied.	understanding, how we can
	child.		help ameliorate behaviors

Medicine	problems	Methodology/ algorithms	Advantage/ Disadvantage
			in individuals with ASD
(Chaitra et al., 2020)	Negative Multicenter Study of Low Dose Fluoxetine on Repetitive Behaviors in Children and Adolescents with Autistic Disorder	Consolidated Standards for Reporting Trials (CONSORT) chart. ITT indicates intent-to-treat sample from Fluoxetine treated group	low dose of fluoxetine along with the decision to discontinue titration at a 25% reduction in symptoms or the appearance of the AE of activation
(Srikantha & Hasan Mohajeri, 2019)	The Possible Role of the Microbiota-Gut-Brain- Axis in Autism Spectrum Disorder	The correlation changes in short- chain fatty acids (SCFAs), indoles, and lipopolysaccharides (LPS) are identified.	The sequence of events leading to ASD, and to suggest unequivocal biomarkers and active therapeutic strategies
(Smith & Brown, 2014)	expectant Sodium valproate vulnerability and risk factors of ASD of childhood	public-based cohort investigation	compelling to increase the risk factor of ASD. parental mental health disease, and paroxysm.
(Erickson et al., 2011)	involvement in acamprosate focusing on social disability in youth with ASD	medical achievement of the first 6 youth with AD who arriving acallosal (low dosage 333 mg/day) for at least couple of week.	Better results in social relatedness in this pilot factual open-label trial.
(Frye et al., 2018)	inadequate trial children for Folinic acid develops verbal speech in children with ASD and it improves language impairment by a randomized double-blind placebo-controlled trial	Appling procedure for some medications to improve the ASD children using Folinic acid and Placebo.	As folinic acid may become increasingly used to treat ASD in the future, short-term and long-term adverse effects should be studied in more detail to ensure safety.
(Minshawi et al., 2016)	Appraisal of psychological and enthusiastic states computer vision of reality- based adaptability preparing for four children's with ASD	Gesture-controlled trial of DCS 50 mg given 30 min prior to weekly group social skills training was conducted at two sites.	Needs to investigate the social skills training protocol Impediments to the current examination and zones for future.

# 6. Traditional Over dosage and Under Dosage Level Prediction

Drugs consumed by the autism child has adverse drug effect on the body was verified and proved. The overdosage of the drugs for autism leads to mortality without proper medications. Physician avoids the over-dosage or lower dosage of the drugs only based on the trial and error method since the child is unable to explain the feeling and effect of drugs.

# 7. Conclusion

In this review paper, the following methodologies were reviewed in autism detection such as machine learning algorithms in autism child image, artistic child thermal image-based diagnosis and neuropathic, Adverse Drug effect of autism children diagnose through the medical image, Adverse drug effect detect through image processing. Concurrent Medications of dosage level for an artistic child is challenging because of consuming over /lesser dosage of drugs causes side effects on antipsychotics. The overdosage of the drugs for autism leads to mortality is identified. Without medications treating autism leads to the repetitive behaviours in the child is proved. A physician can avoid the overdosage or lower dosage of the drugs only based on the trial and error method since the child is unable to explain the feeling and effect of drugs, the proper dosage of drugs and

overdosage of drugs in the child can be identified through the Drug Based Autism Child Repetitive Behavior Estimation (DARBE) method which is the continuous behavioural monitoring of the child and need to estimate the repetitive behaviours through thermal images obtained from various in the abdominal region of the body such as heartbeat or pulse rate, Mood assessment, heart rate variability, finger temperature, Skin temperature and estimate the severity of repetitive behaviour to suggest the dosage level of the drugs to the autism children.

#### Acknowledgement

We Authors like to thank Professor.Dr.N.R.Shanker and my guide Dr.V.Vijayaraghavan for the Valuable Support During the course of this research and providing the thermal images of autism children.

#### References

- [1] Abbas, H., Garberson, F., Glover, E., & Wall, D. P. (2018). Machine learning approach for early detection of autism by combining questionnaire and home video screening. *Journal of the American Medical Informatics Association*, 25(8), 1000–1007. https://doi.org/10.1093/jamia/ocy039
- [2] Abdullah, A. A., Rijal, S., & Dash, S. R. (2019). Evaluation on Machine Learning Algorithms for Classification of Autism Spectrum Disorder (ASD). *Journal of Physics: Conference Series*, 1372(1). https://doi.org/10.1088/1742-6596/1372/1/012052
- [3] Abulebda, K., Louer, R., Lutfi, R., & Ahmed, S. S. (2018). A Comparison of Safety and Efficacy of Dexmedetomidine and Propofol in Children with Autism and Autism Spectrum Disorders Undergoing Magnetic Resonance Imaging. *Journal of Autism and Developmental Disorders*, 48(9), 3127–3132. https://doi.org/10.1007/s10803-018-3582-1
- [4] Akter, T., Shahriare Satu, M., Khan, M. I., Ali, M. H., Uddin, S., Lio, P., Quinn, J. M. W., & Moni, M. A. (2019). Machine Learning-Based Models for Early Stage Detection of Autism Spectrum Disorders. *IEEE Access*, 7, 166509–166527. https://doi.org/10.1109/ACCESS.2019.2952609
- [5] Bone, D., Goodwin, M. S., Black, M. P., Lee, C. C., Audhkhasi, K., & Narayanan, S. (2015). Applying Machine Learning to Facilitate Autism Diagnostics: Pitfalls and Promises. *Journal of Autism and Developmental Disorders*, 45(5), 1121–1136. https://doi.org/10.1007/s10803-014-2268-6
- [6] Buddharaju, P., Pavlidis, I. T., Tsiamyrtzis, P., & Bazakos, M. (2007). Physiology-based face recognition in the thermal infrared spectrum. *IEEE Transactions on Pattern Analysis and Machine Intelligence*, 29(4), 613–626. https://doi.org/10.1109/TPAMI.2007.1007
- [7] C.M.Naveen Kumar, G. S. (2017). a Survey on Human Emotion Analysis Using Thermal Imaging and Physiological Variables. *Ijcesr, January 2017*. http://troindia.in/journal/ijcesr/vol4iss4/122-126.pdf
- [8] Cantin-Garside, K. D., Kong, Z., White, S. W., Antezana, L., Kim, S., & Nussbaum, M. A. (2020). Detecting and Classifying Self-injurious Behavior in Autism Spectrum Disorder Using Machine Learning Techniques. *Journal of Autism and Developmental Disorders*. https://doi.org/10.1007/s10803-020-04463x
- [9] Cardone, D., Pinti, P., & Merla, A. (2015). Thermal Infrared Imaging-Based Computational Psychophysiology for Psychometrics. *Computational and Mathematical Methods in Medicine*, 2015. https://doi.org/10.1155/2015/984353
- [10] Chaitra, N., Vijaya, P. A., & Deshpande, G. (2020). Diagnostic prediction of autism spectrum disorder using complex network measures in a machine learning framework. *Biomedical Signal Processing and Control*, 62(December 2019), 102099. https://doi.org/10.1016/j.bspc.2020.102099
- [11] Chawarska, K., Macari, S., & Shic, F. (2013). Decreased spontaneous attention to social scenes in 6-month-old infants later diagnosed with autism spectrum disorders. *Biological Psychiatry*, 74(3), 195–203. https://doi.org/10.1016/j.biopsych.2012.11.022
- [12] Cruz-Albarran, I. A., Benitez-Rangel, J. P., Osornio-Rios, R. A., & Morales-Hernandez, L. A. (2017). Human emotions detection based on a smart-thermal system of thermographic images. *Infrared Physics and Technology*, 81, 250–261. https://doi.org/10.1016/j.infrared.2017.01.002
- [13] Del Coco, M., Leo, M., Carcagnì, P., Spagnolo, P., Mazzeo, P. L., Bernava, M., Marino, F., Pioggia, G., & Distante, C. (2017). A Computer Vision Based Approach for Understanding Emotional Involvements in Children with Autism Spectrum Disorders. *Proceedings - 2017 IEEE International Conference on Computer Vision Workshops, ICCVW 2017, 2018-Janua*(March 2018), 1401–1407. https://doi.org/10.1109/ICCVW.2017.166
- [14] Duan, X., Wang, R., Xiao, J., Li, Y., Huang, X., Guo, X., Cao, J., He, L., He, C., Ling, Z., Shan, X., Chen, H., Kang, X., & Chen, H. (2020). Subcortical structural covariance in young children with autism spectrum disorder. *Progress in Neuro-Psychopharmacology and Biological Psychiatry*, 99(August)

2019). https://doi.org/10.1016/j.pnpbp.2020.109874

- [15] Egmose, I., Varni, G., Cordes, K., Smith-Nielsen, J., Væver, M. S., Køppe, S., Cohen, D., & Chetouani, M. (2017). Relations between automatically extracted motion features and the quality of mother-infant interactions at 4 and 13 months. *Frontiers in Psychology*, 8(DEC). https://doi.org/10.3389/fpsyg.2017.02178
- [16] Erickson, C. A., Early, M., Stigler, K. A., Wink, L. K., Mullett, J. E., & McDougle, C. J. (2011). An open-label naturalistic pilot study of acamprosate in youth with autistic disorder. *Journal of Child and Adolescent Psychopharmacology*, 21(6), 565–569. https://doi.org/10.1089/cap.2011.0034
- [17] Fernández-Cuevas, I., Bouzas Marins, J. C., Arnáiz Lastras, J., Gómez Carmona, P. M., Piñonosa Cano, S., García-Concepción, M. Á., & Sillero-Quintana, M. (2015). Classification of factors influencing the use of infrared thermography in humans: A review. *Infrared Physics and Technology*, 71, 28–55. https://doi.org/10.1016/j.infrared.2015.02.007
- [18] Frye, R. E., Slattery, J., Delhey, L., Furgerson, B., Strickland, T., Tippett, M., Sailey, A., Wynne, R., Rose, S., Melnyk, S., Jill James, S., Sequeira, J. M., & Quadros, E. V. (2018). Folinic acid improves verbal communication in children with autism and language impairment: A randomized double-blind placebo-controlled trial. *Molecular Psychiatry*, 23(2), 247–256. https://doi.org/10.1038/mp.2016.168
- [19] Hashemi, J., Dawson, G., Carpenter, K. L. H., Campbell, K., Qiu, Q., Espinosa, S., Marsan, S., Baker, J. P., Egger, H. L., & Sapiro, G. (2018). Computer Vision Analysis for Quantification of Autism Risk Behaviors. *IEEE Transactions on Affective Computing*, 3045(AUGUST), 1–12. https://doi.org/10.1109/TAFFC.2018.2868196
- [20] Heinsfeld, A. S., Franco, A. R., Craddock, R. C., Buchweitz, A., & Meneguzzi, F. (2018). Identification of autism spectrum disorder using deep learning and the ABIDE dataset. *NeuroImage: Clinical*, 17, 16–23. https://doi.org/10.1016/j.nicl.2017.08.017
- [21] Jian, B. L., Chen, C. L., Chu, W. L., & Huang, M. W. (2017). The facial expression of schizophrenic patients applied with infrared thermal facial image sequence. *BMC Psychiatry*, 17(1), 1–7. https://doi.org/10.1186/s12888-017-1387-y
- [22] Kopaczka, M., Kolk, R., Schock, J., Burkhard, F., & Merhof, D. (2019). A Thermal Infrared Face Database with Facial Landmarks and Emotion Labels. *IEEE Transactions on Instrumentation and Measurement*, 68(5), 1389–1401. https://doi.org/10.1109/TIM.2018.2884364
- [23] Küpper, C., Stroth, S., Wolff, N., Hauck, F., Kliewer, N., Schad-Hansjosten, T., Kamp-Becker, I., Poustka, L., Roessner, V., Schultebraucks, K., & Roepke, S. (2020). Identifying predictive features of autism spectrum disorders in a clinical sample of adolescents and adults using machine learning. *Scientific Reports*, 10(1), 1–11. https://doi.org/10.1038/s41598-020-61607-w
- [24] Lee, S. H., Maenner, M. J., & Heilig, C. M. (2019). A comparison of machine learning algorithms for the surveillance of autism spectrum disorder. *PLoS ONE*, *14*(9), 1–11. https://doi.org/10.1371/journal.pone.0222907
- [25] Leo, M., Coco, M. Del, Carcagnì, P., Distante, C., Bernava, M., Pioggia, G., & Palestra, G. (2015). Automatic Emotion Recognition in Robot-Children Interaction for ASD Treatment. *Proceedings of the IEEE International Conference on Computer Vision*, 2015-Febru(c), 537–545. https://doi.org/10.1109/ICCVW.2015.76
- [26] Lin, C. H., Wang, Z. H., & Jong, G. J. (2020). A De-Identification Face Recognition Using Extracted Thermal Features Based on Deep Learning. *IEEE Sensors Journal*, 20(16), 9510–9517. https://doi.org/10.1109/JSEN.2020.2986098
- [27] Liu, W., Li, M., & Yi, L. (2016). Identifying children with autism spectrum disorder based on their face processing abnormality: A machine learning framework. *Autism Research*, 9(8), 888–898. https://doi.org/10.1002/aur.1615
- [28] Luyster, R., Gotham, K., Guthrie, W., Coffing, M., Petrak, R., Pierce, K., Bishop, S., Esler, A., Hus, V., Oti, R., Richler, J., Risi, S., & Lord, C. (2009). The autism diagnostic observation schedule -Toddler module: A new module of a standardized diagnostic measure for autism spectrum disorders. *Journal of Autism and Developmental Disorders*, 39(9), 1305–1320. https://doi.org/10.1007/s10803-009-0746-z
- [29] Martin, K. B., Hammal, Z., Ren, G., Cohn, J. F., Cassell, J., Ogihara, M., Britton, J. C., Gutierrez, A., & Messinger, D. S. (2018). Objective measurement of head movement differences in children with and without autism spectrum disorder. *Molecular Autism*, 9(1), 1–10. https://doi.org/10.1186/s13229-018-

0198-4

- [30] Minshawi, N. F., Wink, L. K., Shaffer, R., Plawecki, M. H., Posey, D. J., Liu, H., Hurwitz, S., McDougle, C. J., Swiezy, N. B., & Erickson, C. A. (2016). A randomized, placebo-controlled trial of dcycloserine for the enhancement of social skills training in autism spectrum disorders. *Molecular Autism*, 7(1), 1–10. https://doi.org/10.1186/s13229-015-0062-8
- [31] Mythili, M. S., & Mohamed Shanavas, A. R. (2015). A new hybrid algorithm for detecting autistic children learning skills. *International Journal of Engineering and Technology*, 7(4), 1505–1513.
- [32] Nadig, A. S., Ozonoff, S., Young, G. S., Rozga, A., Sigman, M., & Rogers, S. J. (2007). A prospective study of response to name in infants at risk for autism. *Archives of Pediatrics and Adolescent Medicine*, 161(4), 378–383. https://doi.org/10.1001/archpedi.161.4.378
- [33] Naviaux, R. K., Curtis, B., Li, K., Naviaux, J. C., Bright, A. T., Reiner, G. E., Westerfield, M., Goh, S., Alaynick, W. A., Wang, L., Capparelli, E. V., Adams, C., Sun, J., Jain, S., He, F., Arellano, D. A., Mash, L. E., Chukoskie, L., Lincoln, A., & Townsend, J. (2017). Low-dose suramin in autism spectrum disorder: a small, phase I/II, randomized clinical trial. *Annals of Clinical and Translational Neurology*, 4(7), 491–505. https://doi.org/10.1002/acn3.424
- [34] Oma, K. S., Mondal, P., Khan, N. S., Rizvi, M. R. K., & Islam, M. N. (2019). A Machine Learning Approach to Predict Autism Spectrum Disorder. 2nd International Conference on Electrical, Computer and Communication Engineering, ECCE 2019, February. https://doi.org/10.1109/ECACE.2019.8679454
- [35] Raj, S., & Masood, S. (2020). Analysis and Detection of Autism Spectrum Disorder Using Machine Learning Techniques. *Procedia Computer Science*, 167(2019), 994–1004. https://doi.org/10.1016/j.procs.2020.03.399
- [36] Rusli, N., Md Yusof, H., Sidek, S. N., & Ishak, N. I. (2019). GLCM correlation approach for blood vessel identification in thermal image. 2018 IEEE EMBS Conference on Biomedical Engineering and Sciences, IECBES 2018 - Proceedings, 112–116. https://doi.org/10.1109/IECBES.2018.8626697
- [37] Slaughter, A. M., Hein, S., Hong, J. H., Mire, S. S., & Grigorenko, E. L. (2019). Alexandra M.(. Journal of Autism and Developmental Disorders, 49(6), 2268–2280. https://doi.org/10.1007/s10803-019-03883-8
- [38] Smith, V., & Brown, N. (2014). Prenatal valproate exposure and risk of autism spectrum disorders and childhood autism. *Archives of Disease in Childhood: Education and Practice Edition*, 99(5), 198. https://doi.org/10.1136/archdischild-2013-305636
- [39] Srikantha, P., & Hasan Mohajeri, M. (2019). The possible role of the microbiota-gut-brain-axis in autism spectrum disorder. *International Journal of Molecular Sciences*, 20(9), 14–19. https://doi.org/10.3390/ijms20092115
- [40] Thabtah, F., Kamalov, F., & Rajab, K. (2018). A new computational intelligence approach to detect autistic features for autism screening. *International Journal of Medical Informatics*, 117, 112–124. https://doi.org/10.1016/j.ijmedinf.2018.06.009
- [41] Thabtah, F., & Peebles, D. (2020). A new machine learning model based on induction of rules for autism detection. *Health Informatics Journal*, 26(1), 264–286. https://doi.org/10.1177/1460458218824711
- [42] Thangaiyan, J. (2020). Methods for Improving the Predictive Accuracy of Autism Spectrum Disorder Screening using Machine Learning Algorithms Methods for Improving the Predictive Accuracy of Autism Spectrum Disorder Screening using Machine Learning Algorithms. May.
- [43] Yoo, H. (2015). Genetics of Autism Spectrum Disorder: Current Status and Possible Clinical Applications. *Experimental Neurobiology*, 24(4), 257–272. https://doi.org/10.5607/en.2015.24.4.257
- [44] Yui, K., Koshiba, M., Nakamura, S., & Kobayashi, Y. (2012). Effects of large doses of arachidonic acid added to docosahexaenoic acid on social impairment in individuals with autism spectrum disorders: A double-blind, placebo-controlled, randomized trial. *Journal of Clinical Psychopharmacology*, 32(2), 200–206. https://doi.org/10.1097/JCP.0b013e3182485791
- [45] Zhou, M. S., Nasir, M., Farhat, L. C., Kook, M., Artukoglu, B. B., & Bloch, M. H. (2020). Metaanalysis: Pharmacologic Treatment of Restricted and Repetitive Behaviors in Autism Spectrum Disorders. *Journal of the American Academy of Child & Adolescent Psychiatry*. https://doi.org/10.1016/j.jaac.2020.03.007